



Techniques and Considerations on Sound Field Recording and Reproduction Using Spherical Harmonics


Franz Zotter

Hannes Pomberger Matthias Frank Georgios Marentakis

Basics of directional resoultion

Resolution of the eye:

Pixels start to mix for angles < 1/40 $^{\circ}$








Basics of directional resoultion

Localization of coherent sound is different








Basics of directional resoultion

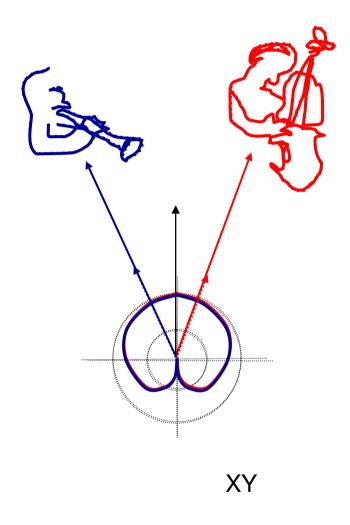
Localization of coherent sounds is different







Stereophony



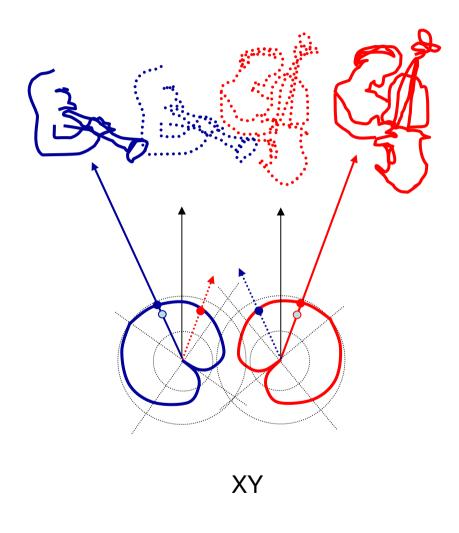








Stereophony



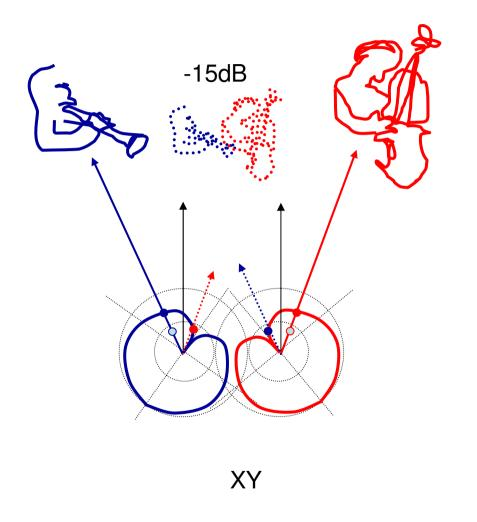








Stereophony



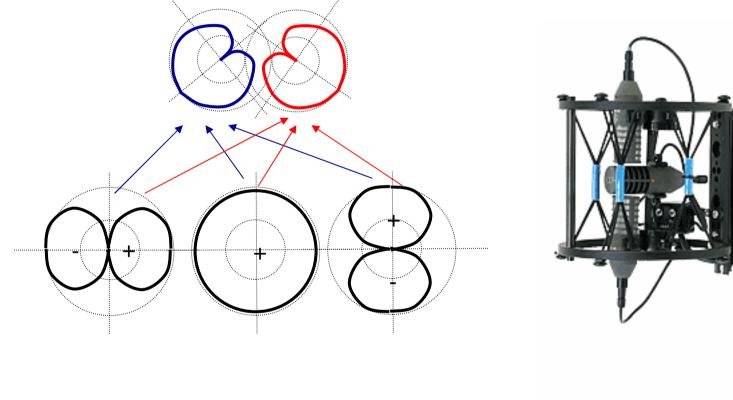






Stereophony - Schöps Doppel-MS

Adjustable stereo image by combining basic directional patterns But also capable of getting surround image



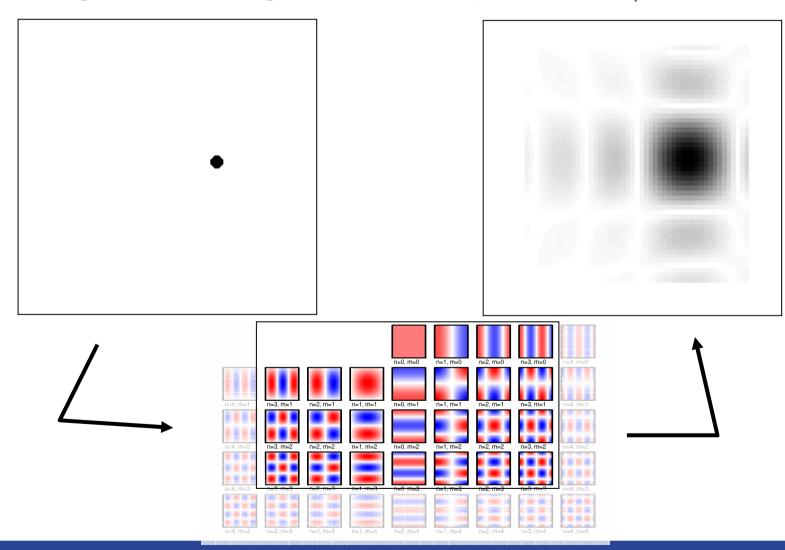


At which resolution does it image? – More on that now



Basics of resolution on the plane

Smoothing a visual image: harmonic representation/truncation

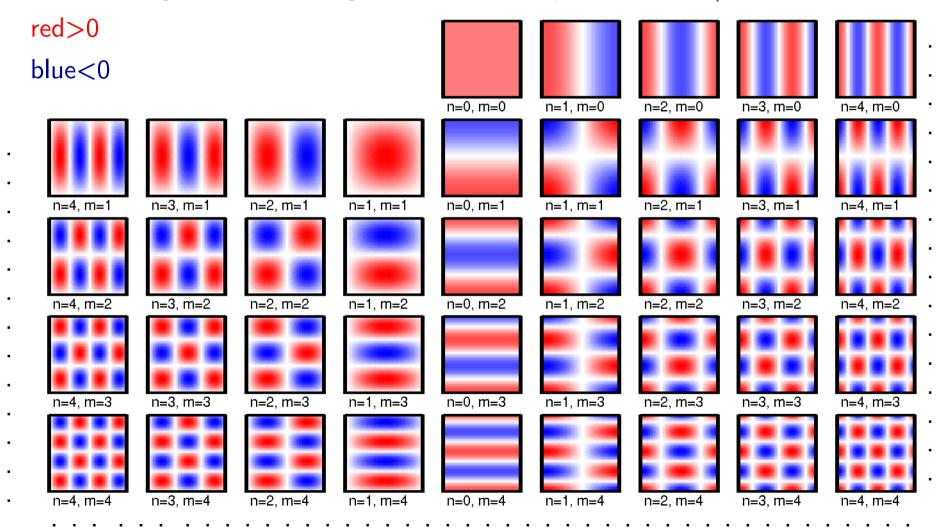






Basics of resoultion on the plane

Smoothing a visual image: harmonic representation/truncation







Basics of directional resoultion - horizontal surround

Smooth surround imaging: harmonic representation/truncation

red>0

blue<0





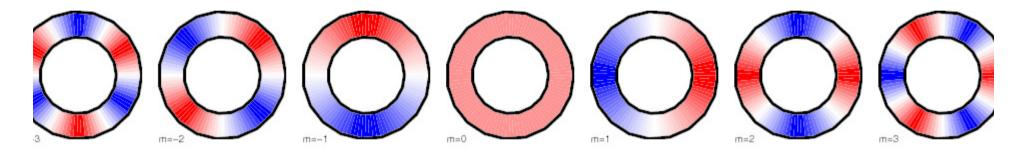


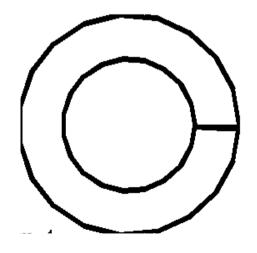
Basics of directional resoultion - horizontal surround

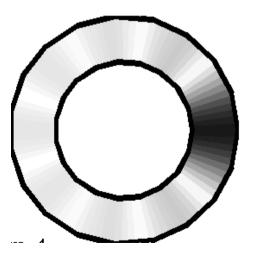
Smooth surround imaging: harmonic representation/truncation

red>0

blue<0









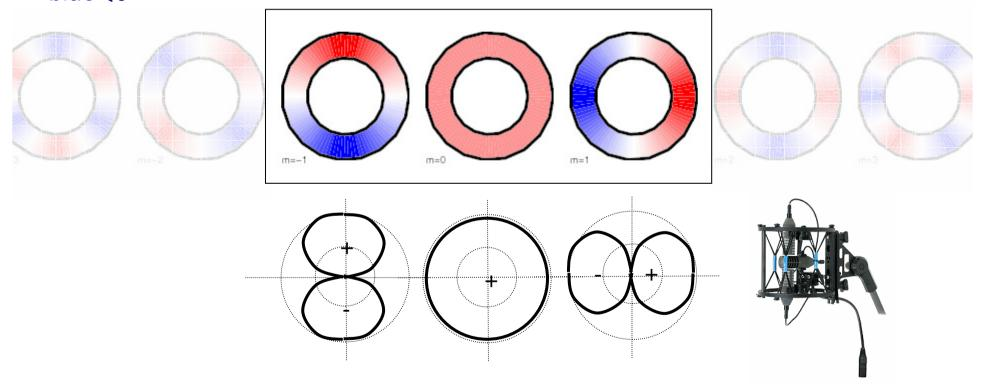


Basics of directional resoultion - horizontal surround

Smooth surround imaging: harmonic representation/truncation

red>0

blue<0



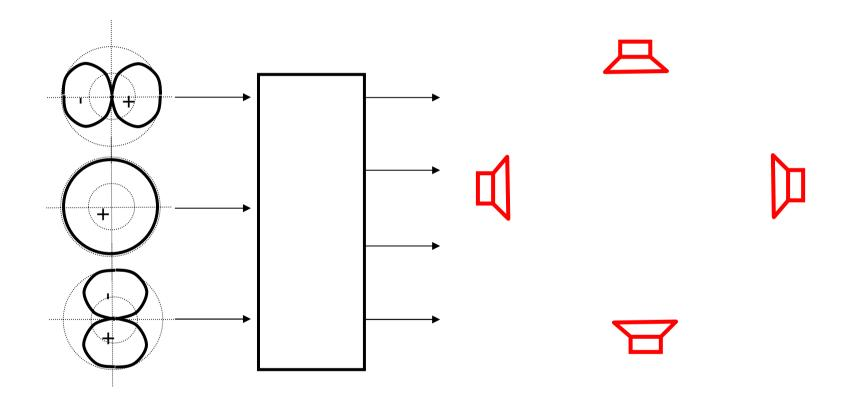
Resolution is about 180°





Ambisonics – horizontal surround

Ambisonics as a surround recording format – decoding to loudspeakers

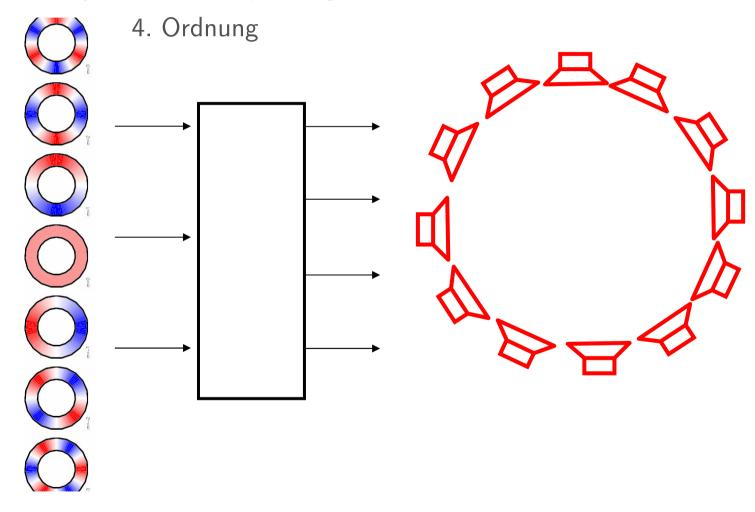






Ambisonics - horizontal surround

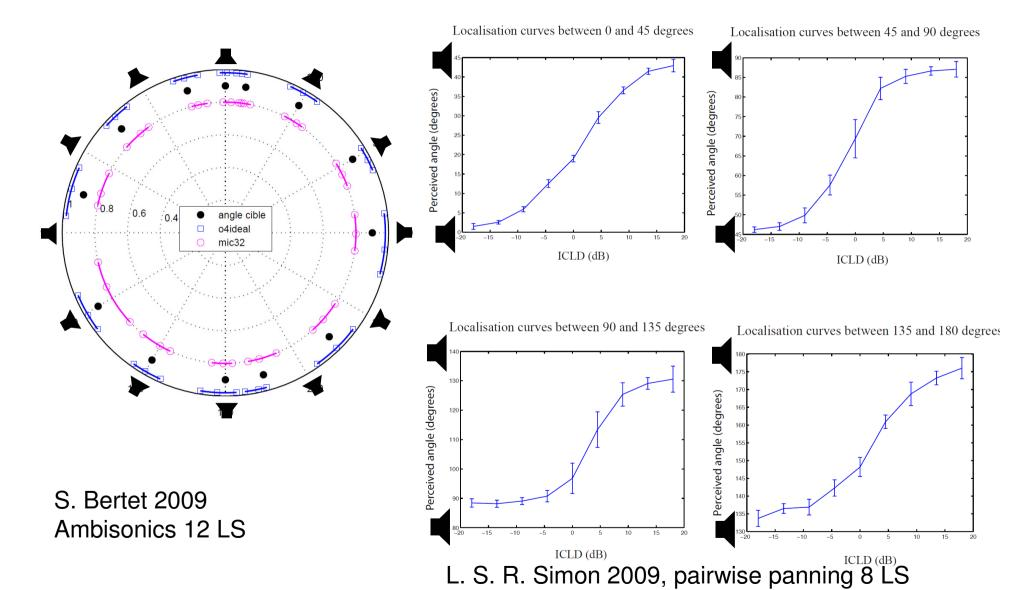
Artificially for surround panning







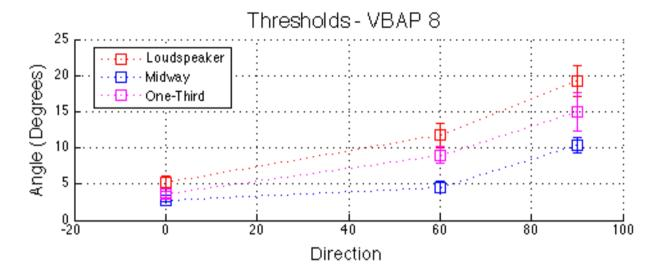
Listening tests - Stéphanie Bertet (ircam/orange-labs)

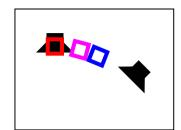


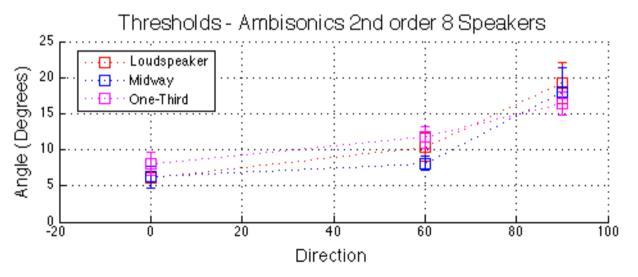


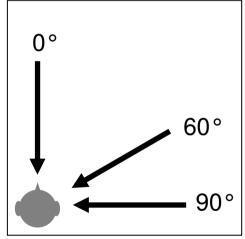


Listening tests – Georgios Marentakis (former work at McGill)







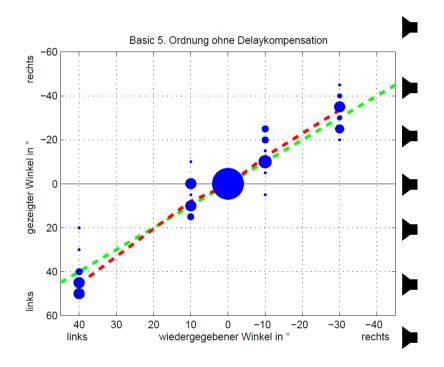




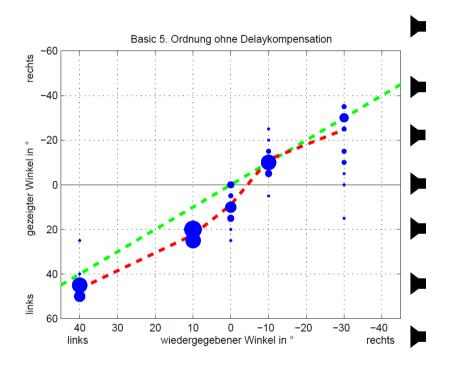


Listening tests - Matthias Frank (IEM)

inside sweet spots



outside sweet spot

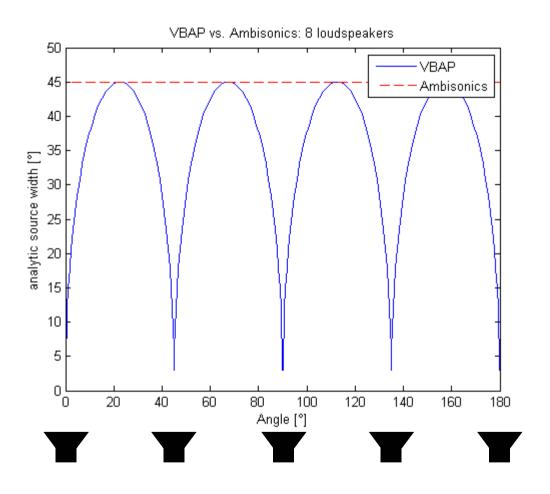


Ambisonics 5th order



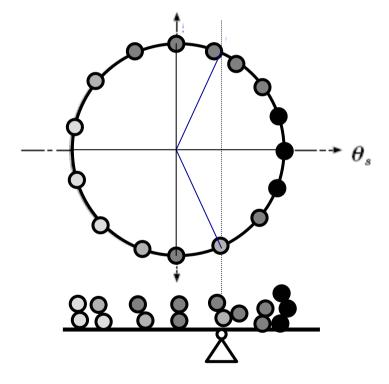


Listening tests - Matthias Frank (IEM)



M. Frank 2011 ©

source width estimation

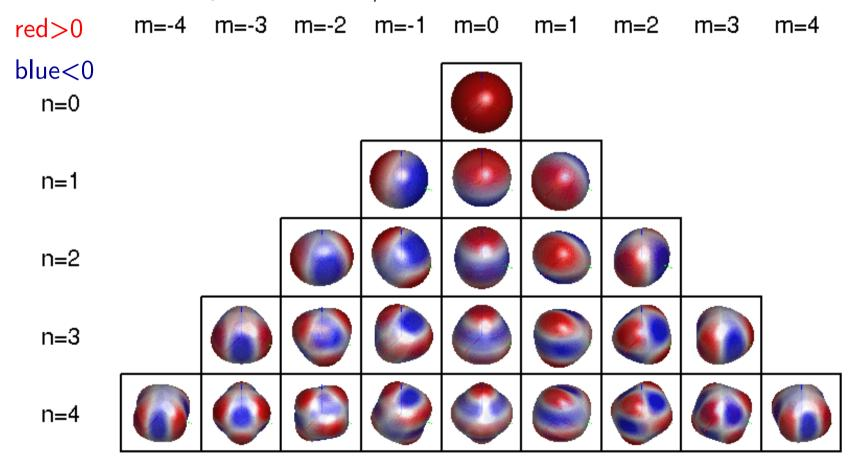






Basics of directional resoultion - surround (with height)

Smooth surround-with-height imaging: harmonic representation/truncation

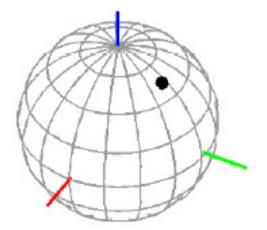


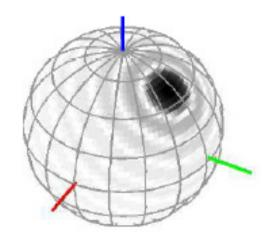




Basics of directional resoultion - surround (with height)

Smooth surround-with-height imaging: harmonic representation/truncation

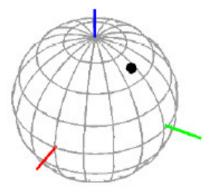




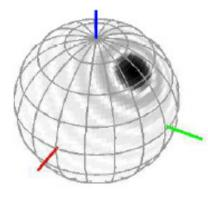




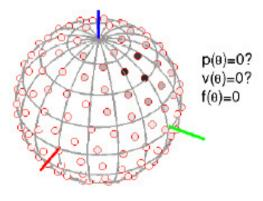
Ambisonics



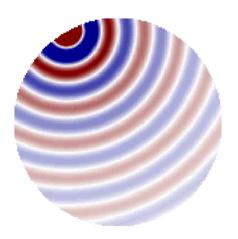
(a) Continuous distribution

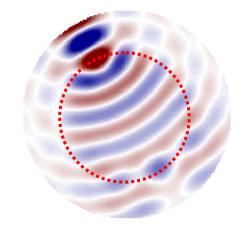


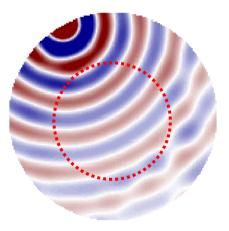
(b) Angularly band-limited distr.



(c) Discretized distribution

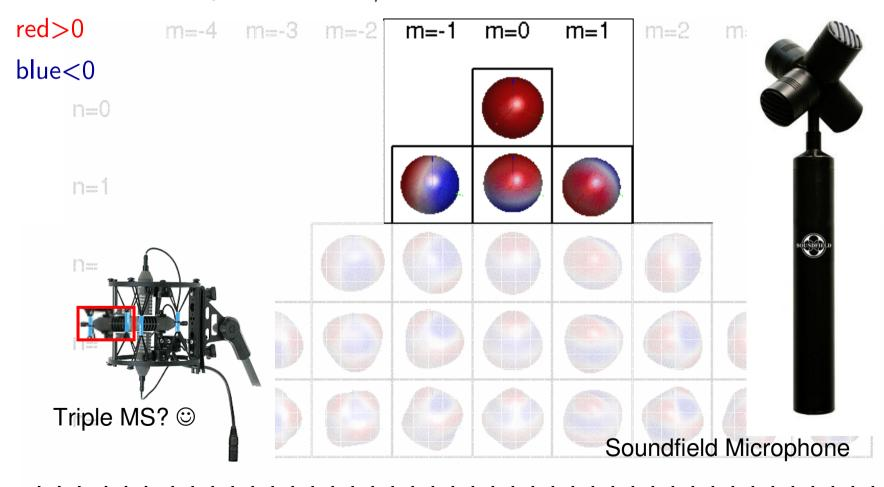






Basics of directional resoultion - surround (with height)

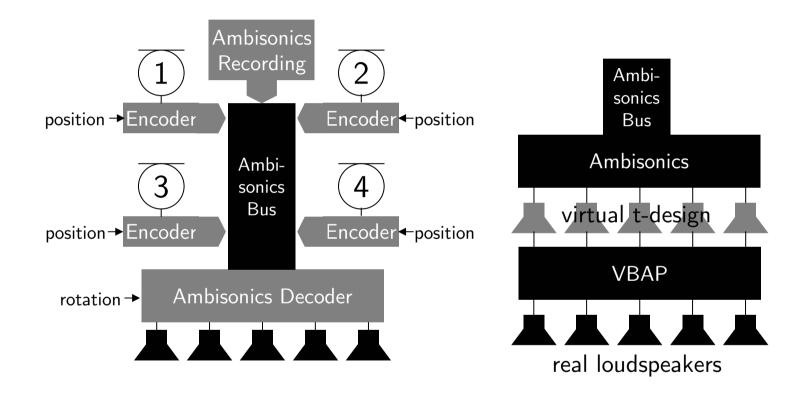
Smooth surround-with-height imaging: harmonic representation/truncation








Ambisonics – recording and production format

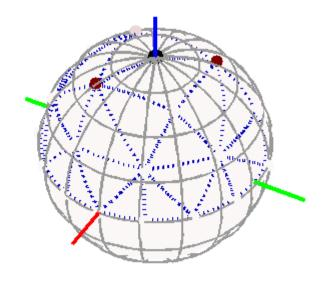








Comparison: VBAP/pairwise panning



- + constant loudness
- + arbitrary layout
- -- varying spread





Ambisonics Listening-Tests Decoding Microphones Sound-Radiation Introduction

Ambisonics decoding - mode-matching approach

Similar desires as for pairwise/VBAP panning

- Additionally: constant source width

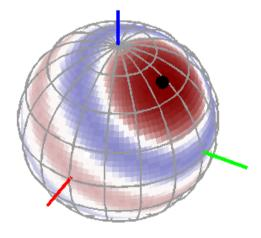




Ambisonics decoding - mode-matching approach

• Hypotheses:

- localization spread can be controlled
- assuming ideal limited representation of loudspeakers

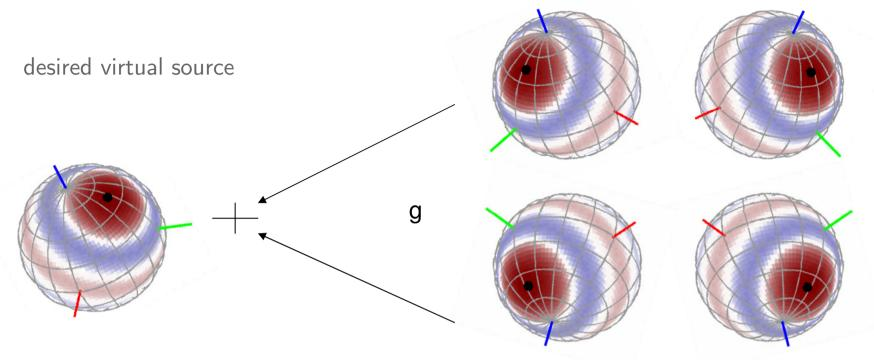


$$\mathcal{B}_{N}\{\delta(\boldsymbol{\theta}-\boldsymbol{\theta}_{s})\} = \sum_{n=0}^{N} \sum_{m=-n}^{n} Y_{n}^{m}(\boldsymbol{\theta}) Y_{n}^{m}(\boldsymbol{\theta}_{s})$$





Ambisonics decoding - mode-matching proact



$$Y_n^m(\boldsymbol{\theta}_s) \stackrel{!}{=} \sum_{l=0}^{L} Y_n^m(\boldsymbol{\theta}_l) g_l$$

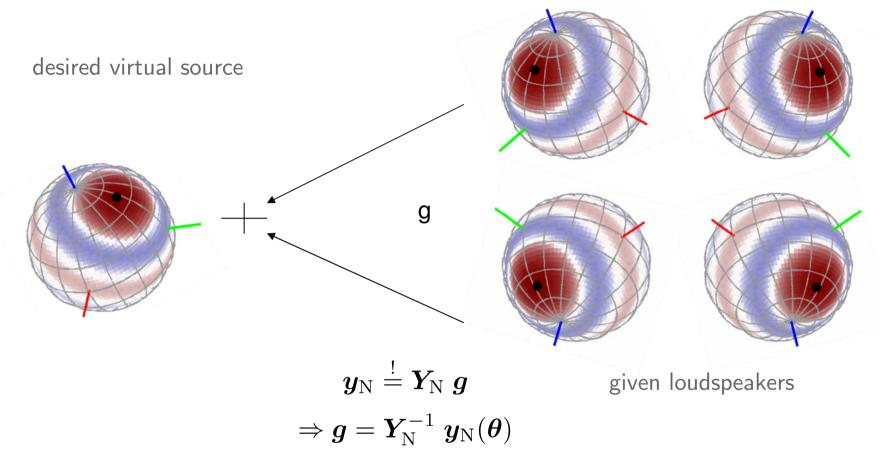
$$\forall 0 \ge n \ge N, -n \le m \le n$$

given loudspeakers





Ambisonics decoding - mode-matching - proact



- ~- constant loudness
- -- arbitrary layout
- + invariant spread

1) This inverse is hard to compute for arbitrary loudspeaker geometries

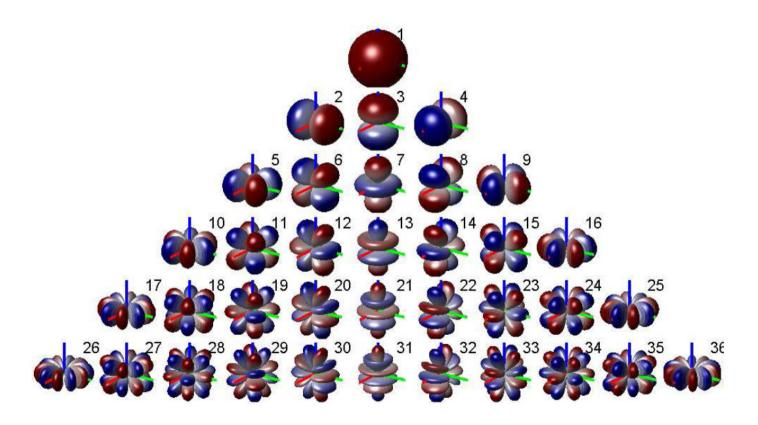
Nov 19th, 2010

2) And still loudness may vary





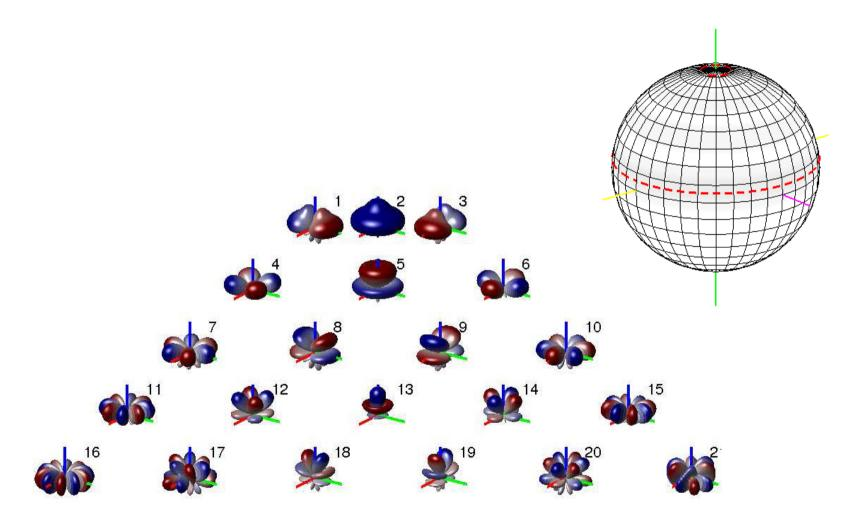
Ambisonics - hemisphere decoding using orthogonalization







Ambisonics - hemisphere decoding using orthogonalization







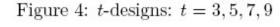
Ambisonics with t-design loudspeaker layout

spherical t-designs (particular arrangements)

$$\mathbf{Y}_{\mathrm{N}}^{-1} = \frac{4\pi}{L} \mathbf{Y}_{\mathrm{N}}^{\mathrm{T}}$$

$$\Rightarrow \mathbf{g} = \frac{4\pi}{L} \mathbf{Y}_{\mathrm{N}}^{\mathrm{T}} \mathbf{y}_{\mathrm{N}}(\boldsymbol{\theta}) \qquad \|\mathbf{g}\|^{2} = \mathrm{const}$$

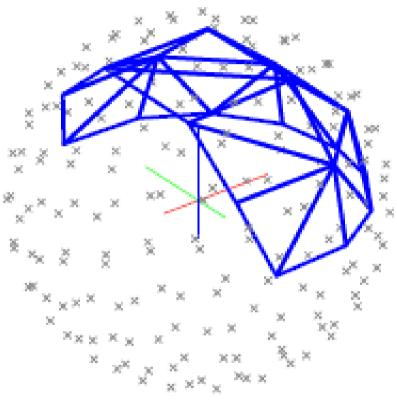
- + constant loudness
- -- very restricted layout
- + invariant spread







Virtual t-design Ambisonics-Rig Using VBAP



cp. also Batke and Keiler 2010

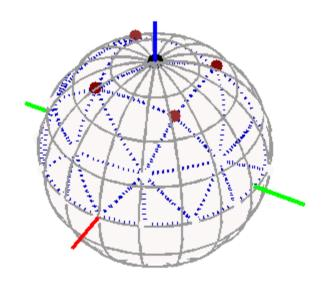
HOPE?

- + constant loudness
- + arbitrarz layouts
- + invariant spread
- (a) Virtual 18-design.





T-design Ambisonics using VBAP



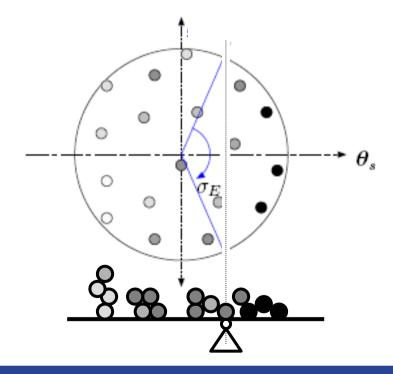
- ~+ constant loudness
- + arbitrary layout
- ~+ invariant spread





Measures

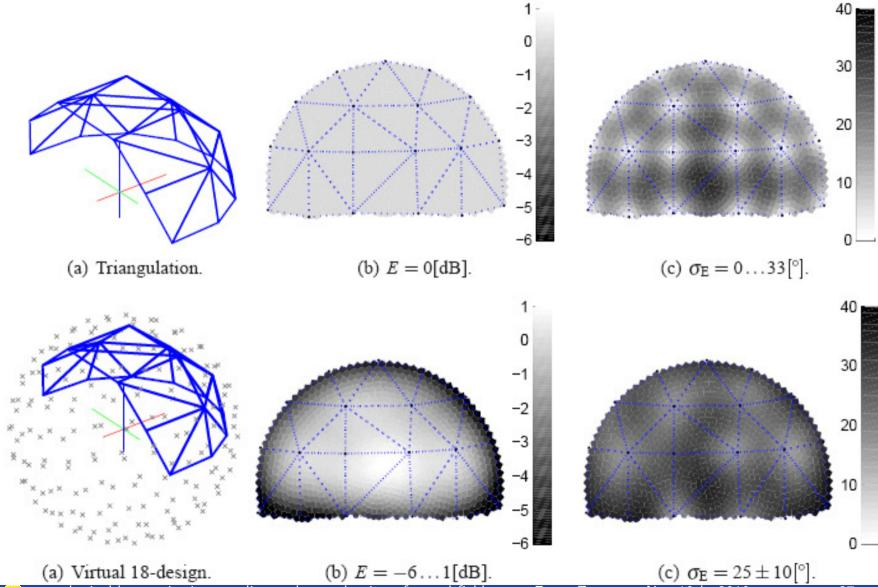
- Loudness Measure: Energy
 - average in space: statistically independent superposition of ls signals at mid and high frequencies
- Spread: based on energy-vector (center of mass along source direction)







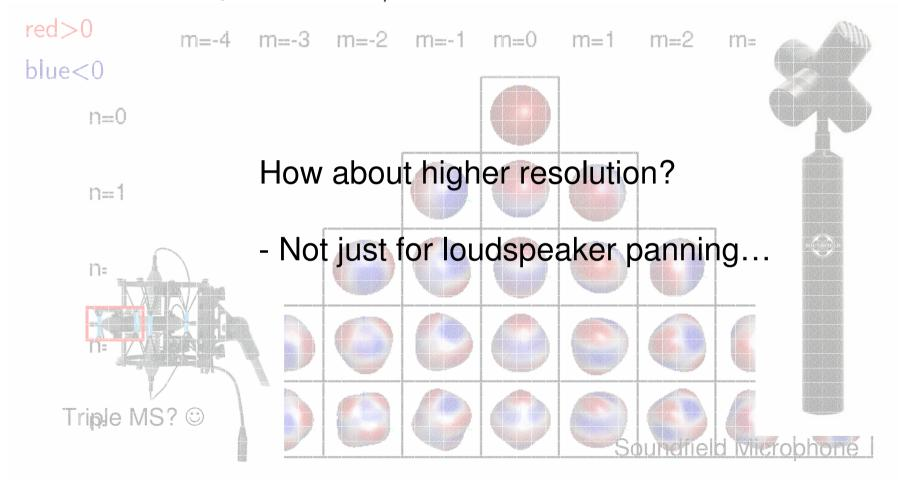
VBAP vs Virtual T-Dsgn Ambi Using VBAP





Basics of directional resoultion - surround (with height)

Smooth surround-with-height imaging: harmonic representation/truncation



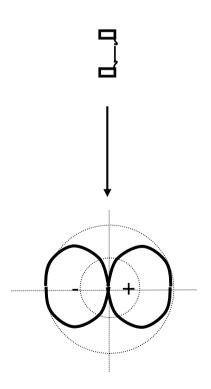


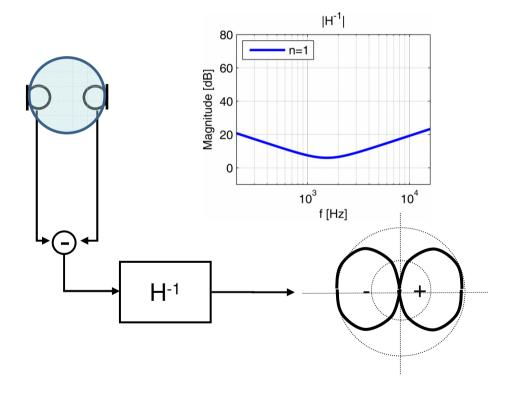
Higher-order Microphones

Pressure Gradient - 1.Order

acustical

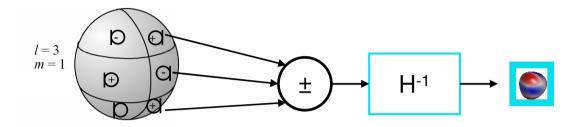
electronical

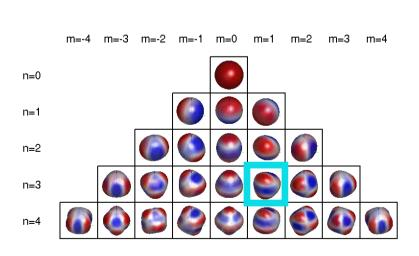


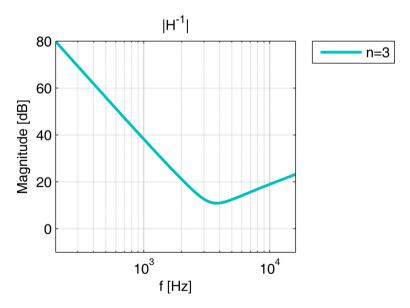




Higher-order Microphones



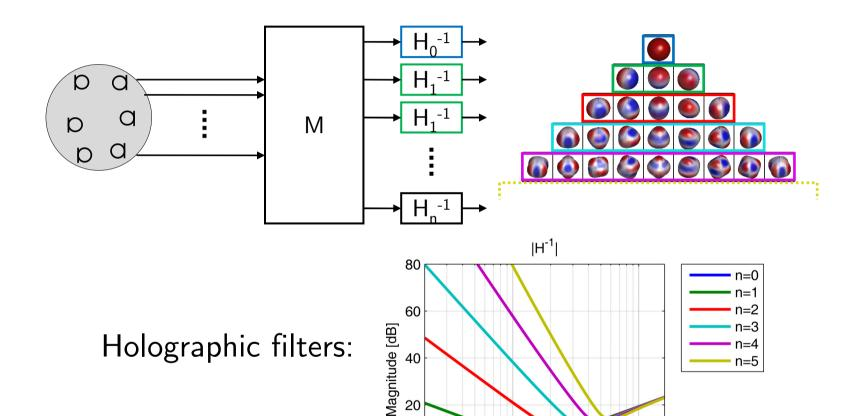








Higher-order Microphones







10⁴

10³

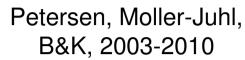
f [Hz]

Higher order microphone arrays

Meyer, Elko 2000-2010




Rafaely&Park, 2004/2010




Takashima, Nakagawa, Williams, 2008






Li, Duraiswami, O'Donavan, Grassi, 2004-2010






Jin, v.Schaik, 2006-2010







Sound radiation: surrounding spherical microphone arrays



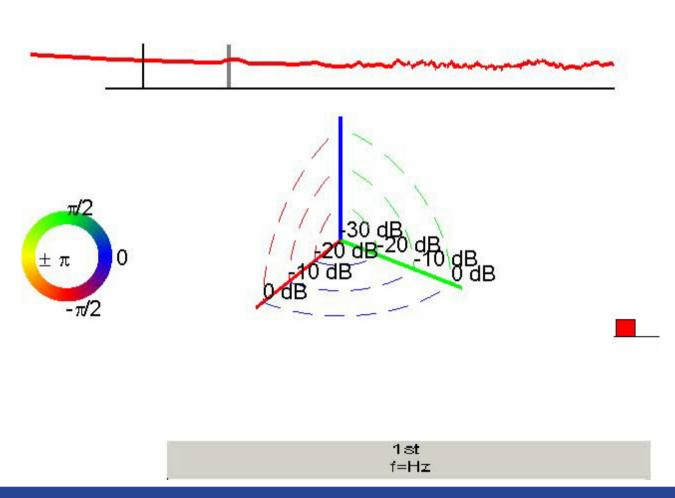




Analysis of Radiation Patterns

example: Saxophone

First partial



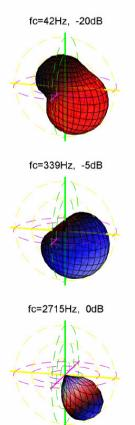


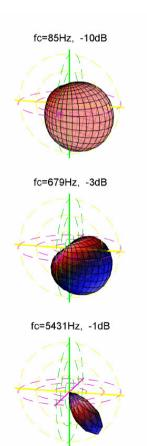


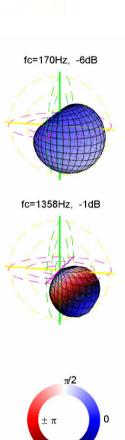
Compact Spherical Loudspeaker Array







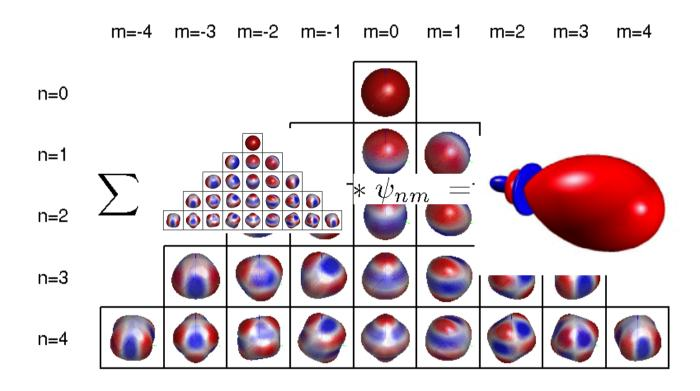








Spherical Harmonics



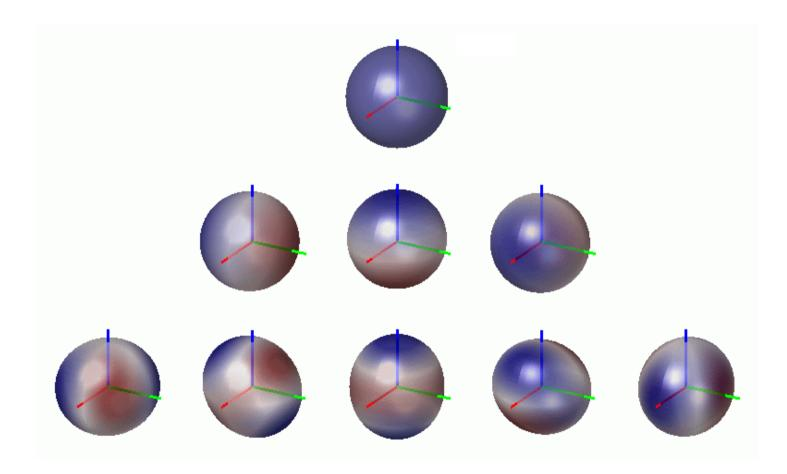
$$Y_n^m(\varphi, \vartheta) = N_n^m P_n^m(\cos(\vartheta)) \begin{cases} \sin(m\varphi), & \text{for } m < 0 \\ \cos(m\varphi), & \text{for } m \ge 0 \end{cases}$$





Nov 19th, 2010

Spherical Harmonics

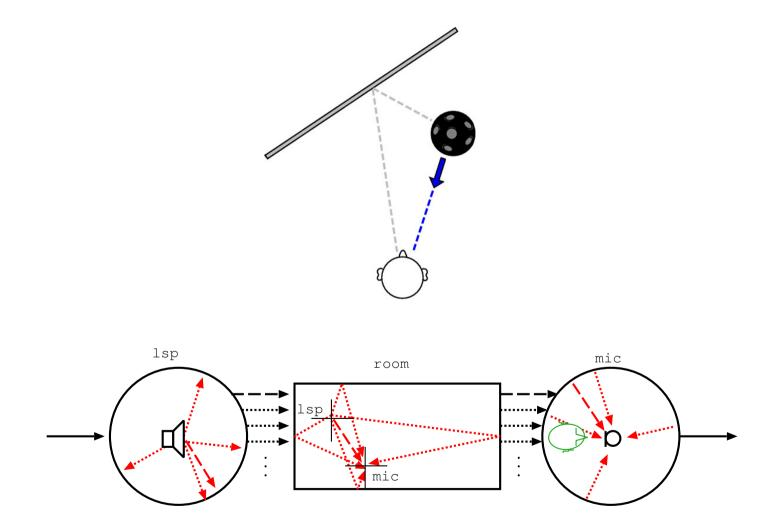






Nov 19th, 2010

Applications

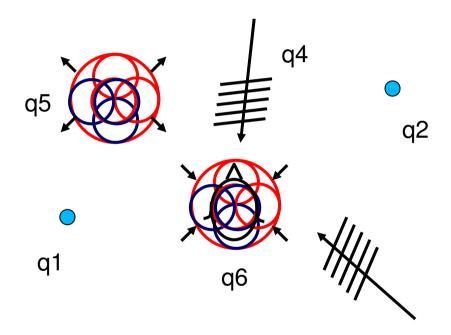






Ambisonics as a source/surround representation format

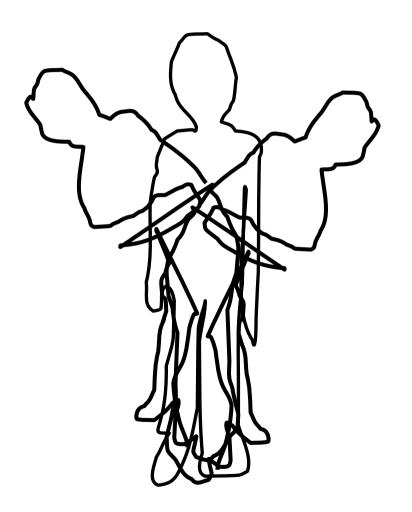
Object based mixing (for whatever renderer)







Nov 19th, 2010



Vielen Dank!

Mitwirkende:

Hannes Pomberger Matthias Frank Georgios Marentakis



